



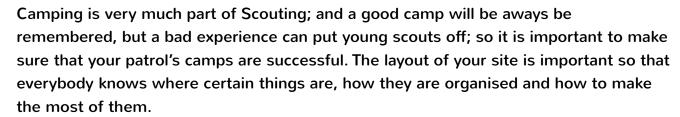




You will need...

- A pair of scissors or a craft knife
- Glue or Pritt sick

Things to think about



These a few of the things that should be taken into account when sorting out your site.

- Chopping area roped off from rest of camp and close to the woodpile
- Cooking area positioned so that smoke will not blow into camp and the dining shelter
- Dining Shelter close to kitchen to stop food going cold, but not in line with smoke from fire.
- Tents located so that wind does not blow through tent doors
- Toilet downwind of the camp itself, but not too far away
- Washing area positioned between the toilet and camp
- Water point if possible, positioned where any spilt water can be drained away.
- Woodpile near to the chopping area, but not too close to fire



clean





messy



messy



messy

Original source:

- Scouting November1968
- Author Tony Boich
- © Scouter Bill @ Wedmore









What you do...

Below is an aerial view of a corner of the field on some farm land where your patrol are about to set up their site for the Troop's Summer Camp. Layout your camp, first decide on the prevailing wind direction, then where each item is to go before cutting them out and gluing the items in to place.
















WIND DIRECTION

















bedding line store tent shoe rack towal drying